

SHURFLO LO FLO (SINGLE FIXTURE) RV/MARINE FRESH WATER PUMP - PRODUCT TECHNICAL DATA SHEET

OEM: 105-003 **AFTERMARKET:** 105-013



APPLICATION:

Single-fixture RV/Marine fresh water pump installation. Other uses may include 12V DC pressurize water systems in cabins. This pump may be used for general fresh water transfer

PUMP DESIGN:

3 Chamber Diaphragm pump Type:

Ports: 3/8" Barb

130°F [54°C] Max Liquid: Dry-Prime: 2.5 feet [76 cm] Inlet PSI: 0 PSI [0 Bar] Run Dry: 2 Minutes

ELECTRICAL:

12V DC Permanent Magnet, Intermittent Duty Motor:

Protection: **Thermal Overload, Automatic Restart** 18 AWG, 6" [15 cm] Red +, 6" [15 cm] Black Leads:

5 Amp Recommended Fuse: Control: Shut-Off 30 PSI [2.1 Bar] Re-start 5 PSI [0.3 Bar]

MATERIALS OF CONSTRUCTION:

Housings: Polypropylene

Valves/Seals: EPDM Diaphragm: Santoprene

Stainless Steel and Zinc Plated Steel Hardware:

AGENCY APPROVALS:

Ignition Protection 8846, CE, IMCI Certified

SHIPPING INFORMATION:

Approx. Net Weight: 1.25 Pounds [0.57 Kg] ea.

Carton Qty.: 24

Approx. Carton Weight: 35 Lbs. [15.9 Kg]

Approx. Carton Size: 24"L X 18"W X 6"H [61cm x 46cm x 15cm]

> Page -1 TOPLICHT Tel.: +49 (0)40 - 88 90 100

Schiffsausrüster

www.toplicht.de

No Repair Kits Available

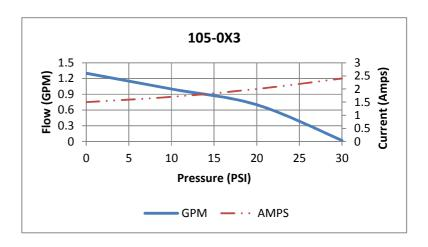
RELATED DOCUMENTS:

Catalog: MS-030-138 / MS-030-140

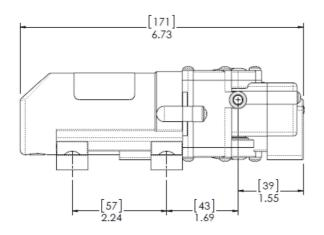
Application Spec Guide: MS-020-005 **Installation Manual:** 911-585 **Aftermarket Warranty:** 911-1045

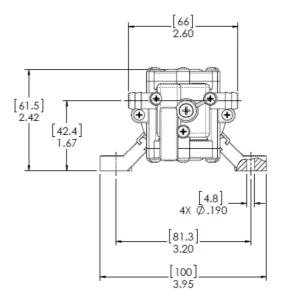
TYPICAL PERFORMANCE AT 12V

PRESSURE		FLOW		CURRENT
BAR	PSI	GPM	LPM	AMPS
0	0	1.3	4.9	1.5
0.7	10	1.0	3.7	1.7
1.4	20	0.7	2.6	2.0
2.1	30	0.2	0.7	2.4



DIMENSIONS





PENTAIR

WATER PURIFICATION
3545 Harbor Gateway South, Suite 103, Costa Mesa, CA 92626, (800) 854-3218 www.SHURFLO.com

All Pentair trademarks and logos are owned by Pentair, Inc. All other brand or product names are trademarks or registered marks of their respective owners. Because we are continuously improving our products and services, Pentair reserves the right to change specifications without prior notice. Pentair is an equal opportunity employer.



SHURFLO® LO-FLO 105 SERIES RV PUMPS

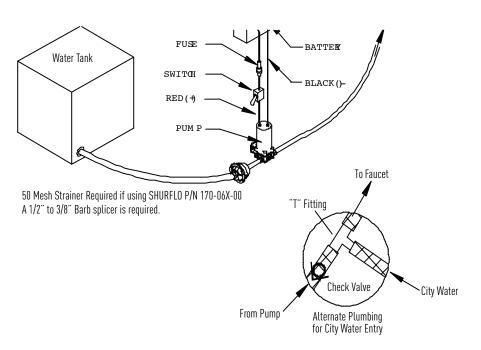
INSTALLATION MANUAL

SHURFLO Lo-Flo 105 Series RV pumps are rugged, lightweight, compact and provide the ability to self-prime and run dry. Standard features include a pressure demand switch, built in 3/8" hose barb ports, flexible mounting feet, splash proof motor, and thermal protector. All with the security that comes with a UL Recognized Component.

INSTALLATION

SHURFLO Lo-Flo 105 Series RV pumps are self-priming and can be located up to 2.5 feet above the water level. Horizontal and vertical prime vary depending on the fluid viscosity and pump configuration. The pump can be at the same level or below the tank.

- The pump should be located in an area that is dry and properly ventilated to prevent heat build-up.
- Use 50-mesh strainer minimum at the inlet side of the pump. Use flexible hose on inlet.
- The pump can be mounted in any position. However, if mounting the pump vertically the pump head should be in the down position so that in the event of a leak, fluid will not enter the motor.
- 12 Volt pump must be provided with a 5-amp fuse.
- Recommended wire size is 16 gauge (1.3 mm) or larger wire as determined by voltage drop. Negative (-) must be connected to a known ground. Ground wire must be the same (gauge/mm) as the positive.



TROUBLESHOOTING

PUMP WILL NOT START

- √ For correct voltage (+10%) and electrical connections
- √ Fuse or breaker
- √ Pressure switch operation and correct voltage at switch
- √ Rectifier or motor for open or grounded circuit
- √ For locked drive assembly

PUMP WILL NOT PRIME (No Discharge/Motor Runs)

- √ Strainer for debris
- √ Inlet/Outlet tube severely restricted (kinked)
- √ Inlet /Outlet valves for debris or swelling

PUMP WILL NOT SHUT-OFF

- √ Output line closed and no leaks
- \checkmark For air trapped in outlet line or pump head
- \checkmark For correct voltage to pump
- √ Debris in pump Inlet/Outlet valves
- √ For loose drive assembly or pump head screws
- √ Pressure switch operation/adjustment

LEAKS FROM PUMP HEAD OR SWITCH

- √ For loose screws at switch or pump head
- √ Switch diaphragm ruptured or pinched
- √ For punctured diaphragm if fluid is present at drain holes

Plumbing Systems can vary. Consult SHURFLO for detailed information.

WATER PURFICATION 911-585 REV. E

PRODUCT SPECIFICATIONS

Model Number: 105 Series

Pump Design: Positive Displacement Pump

Motor: Placement Magnet, 11-262-00

Voltage: 12 VDC

Pressure Switch: Factory Set: 30 PSI Shut-off, Turn-on 25+/- 5 PSI

Liquid Temperature: 100° Max F [43° C]

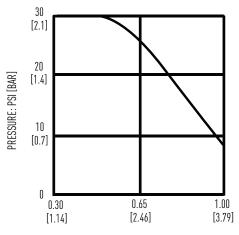
Prime: Self Priming up to 2.5 ft. vertical

Ports: 3/8" Barb

Net Weight: 1.27 lbs.

Duty Cycle: Intermittnet

Max Amps: 105-003, 2.5 Amps @ 30 PSI



FLOW: GPM [LPM]

MATERIALS OF CONSTRUCTION

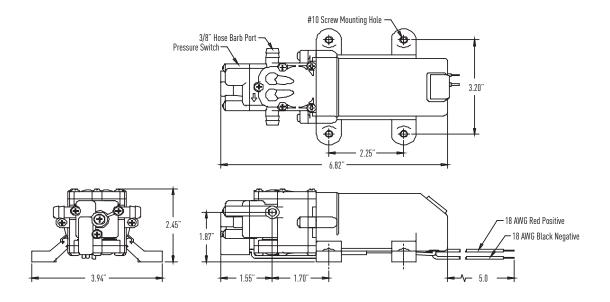
Motor Housing: Nylon

Plastic: Polypropylene

Valves: EPDM

Diaphragm: Santoprene
Fasteners: Zinc Plated /

Stainess Steel





WATER PURIFICATION

3545 HARBOR GATEWAY SOUTH, SUITE 103, COSTA MESA, CA 92626, (800) 854-3218 WWW.SHURFLO.COM

All Pentair trademarks and logos are owned by Pentair, Inc. All other brand or product names are trademarks or registered marks of their respective owners. Because we are continuously improving our products and services, Pentair reserves the right to change specifications without prior notice. Pentair is an equal opportunity employer.